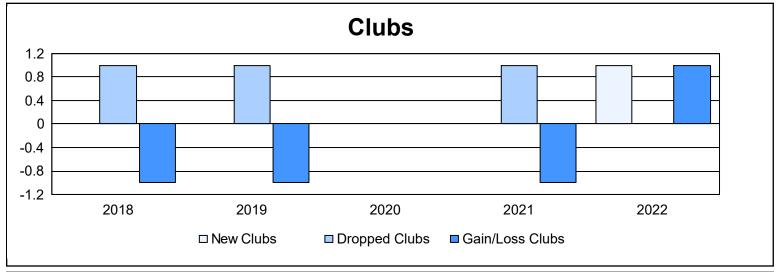
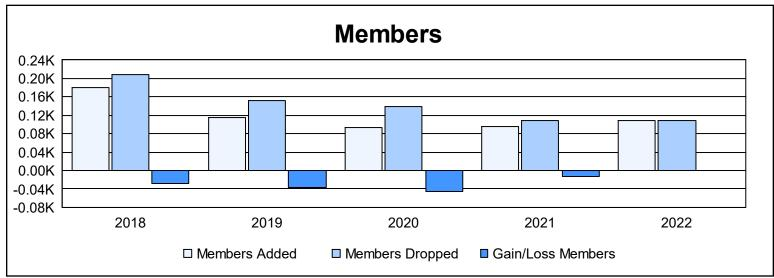
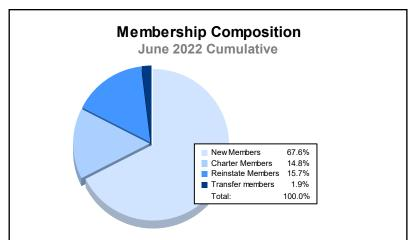
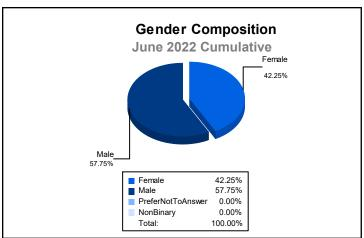
District 49 B As of June 2022 Cumulative

Year	New Clubs	Dropped Clubs	Gain/ Loss Clubs	New Members	Charter Members	Reinstate Members	Transfer Members	Total Member Added	Total Members Dropped	Gain/ Loss Members
2017-2018	0	1	-1	174	0	4	2	180	209	-29
2018-2019	0	1	-1	110	0	3	2	115	151	-36
2019-2020	0	0	0	85	0	5	4	94	139	-45
2020-2021	0	1	-1	91	0	5	0	96	109	-13
2021-2022	1	0	1	73	16	17	2	108	108	0
Average	0	1	0	107	3	7	2	119	143	-25









MBR0065 Page 2 of 2 4/10/2023 8:12:18AM